

### Monday, July 24, 2017

#### FX Themes/Strategy/Trading Ideas – The week ahead

- With **softer UST yields** weighing, the USD continued to retreat across G10 space on Friday and we note the USD-JPY crashing right through 111.00 early Monday in Asia. USD-CAD also was weighed following the flat to warmer than expected June CPI readings on Friday.
- Elsewhere, the AUD-USD was capped after the RBA's Debelle on Friday attempted to dampen hawkish expectations surrounding the RBA with the ADU also underperforming against its G10 counterparts.
- Strength in the majors last week may mutate to dollar weakness this week as US political risks stack up. On this front, following WH press secretary Spicer's resignation, senior presidential advisor Kushner is due to appear before the Senate intelligence committee on Monday, Trump Jr. and former campaign manager Manafort are scheduled before Senate Committees on Wednesday, while the healthcare vote is expected on Tuesday. Overall, with the DXY attempting to persist below 94.00, downside supports at 93.00, the 200-week MA (92.26) and 92.00 may remain on the radar at this juncture if investors continue to seek closure.
- On the CFTC front, net large non-commercial accounts jacked up their net implied short dollar positioning in the latest week while leveraged accounts continued to slash their long dollar bias in the same period. Meanwhile, asset managers also increase their net implied short dollar bias in the latest week. Note that positioning against the USD continued to accumulate even before the ECB last Thursday.
- The highlight of the global calendar this week is expected to be centered on the FOMC on Wednesday with little in the way of hawkish surprises expected leaving the USD on the defensive in the interim.
- On the data front, global PMIs kick off a busy week on Monday, while notable ones to watch include the German July Ifo on Tuesday and Australian 2Q CPI on Wednesday. Central bank speak includes the BOE's Brazier and the ECB's Smets today, the BOE's Haldane on Tuesday, and the RBA's Lowe on Wednesday.
- With the USD collapsing on itself, our 28 Jun 17 idea to be tactically long **USD-JPY** (spot ref: 112.31) was stopped out on Friday at 111.05 for an implied -1.04% loss.

Treasury Research & Strategy

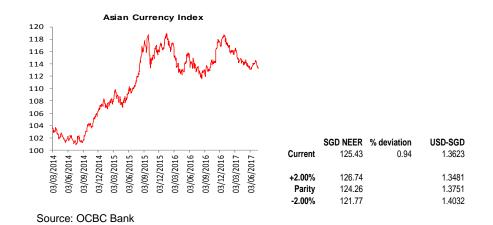
Emmanuel Ng +65 6530 4073 ngcyemmanuel@ocbc.com



 Amid waning enthusiasm for GBP resilience (baggage from Brexit talks) and EUR outperformance, our 17 Jul 17 idea to be tactically long GBP-USD (spot ref: 1.3077) proved short lived as the stop at 1.2935 was triggered on Thursday for an implied -1.11% loss.

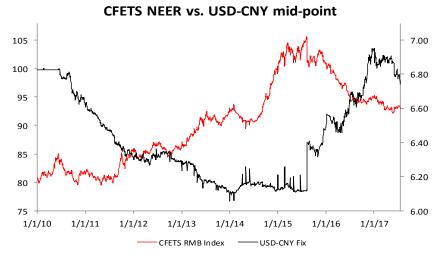
### Asian FX

- EM FX ended mixed on Friday but USD-Asia may fade upticks on the upside although downside potential for the regional pairs may be tempered by shaky Asian equities early Monday, and still resistant Asian central banks. Meanwhile, EPFR data remain supportive of Asian FX, with the data in the latest week showing an implied increase in portfolio inflows into Asian (ex-Japan, China) equities but a decrease in net implied bond inflows. Overall, expect the ACI (Asian Currency Index) to remain top heavy with the FXSI (FX Sentiment Index) ticking higher on Friday but remaining very much in Risk-On territory.
- SGD NEER: The SGD NEER is firmer on the day this morning in reaction to generalized USD weakness and the basket is hovering at around +0.94% above its perceived parity (1.3751). Note that the NEER clocked intra-day highs just shy of +1.04% on Friday. NEER-implied USD-SGD thresholds are lower on the day and in the near term, the USD-SGD is seen inherently heavy amidst the current dollar environment. Initial downside for the pair is seen towards the +1.00% threshold (1.3615) and +0.90% (1.3629) pending further moves in the constituent currencies.



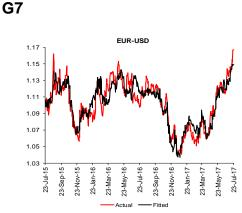
• **CFETS RMB Index**: This morning, in reaction to broad-based dollar weakness from Friday, the USD-CNY mid-point inched lower (as largely expected) to 6.7410 from 6.7415 on Friday. This took the CFETS RMB Index lower to 92.71 from 92.91 last Friday.





Source: OCBC Bank, Bloomberg





Source: OCBC Bank

Source: OCBC Bank

- **EUR-USD** Apart from the USD-JPY, EUR-USD this week may remain relatively more reactive to any potential USD vulnerability. Pending USDspecific cues in the coming sessions, the EUR-USD remains a touch rich relative to (still firming) short term implied confidence intervals. Preference to collect into dips instead but multi-session waypoints include 1.1714 (24 May 2015), and 1.1798 (200week MA).
- USD-JPY 128 123 118 113 108 103 98 5 23-Mar-17 23-Jan-17 23-Sep-1 23-Jul-1 23-Sep-1 23-Jul-1 23-May-1 23-Mar-23-May-' 23-Nov-23-Jul-23-Jan-23-Nov

**USD-JPY** We stay negative on the USD-JPY in line with weakening short term implied valuations in view of potentially mounting negative USDspecific risks this week. Note that the pair has punctured previously mentioned 200-day (112.00), 55-day (111.87), and 100-day (111.69) Mas and a sustained breech of 111.00 risks further deterioration towards 110.40 as a first stop and ahead of the key 110.00.

0.80 0.78 0.76 0.74 0.72 0.70 0.68 23-Nov-16 23-Jul-17 23-Mar-17 23-Jan-17 23-May-17 23-Sep-23-Jul-23-Sep-23-Nov-23-Jan-23-May-23-Jul-23-Mar

AUD-USD

AUD-USD After the reality check from the RBA's Debelle, expect scope for further consolidation ahead of domestic headline risks this week, and especially if global risk appetite levels are dented further. Slippage towards 0.7850 cannot be discounted if 0.7900 is perforated despite a still constructive set up for the pair.

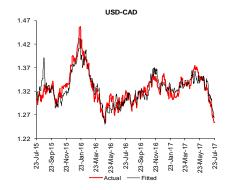
Source: OCBC Bank



Source: OCBC Bank

• **GBP-USD** Continued GBP under performance should not surprise from a macro viewpoint. In the interim, short term implied valuations remain relatively static pending an appearance by the BOE's Brazier today and Haldane tomorrow and the pair may continue to be tethered to the 1.3000 neighborhood.

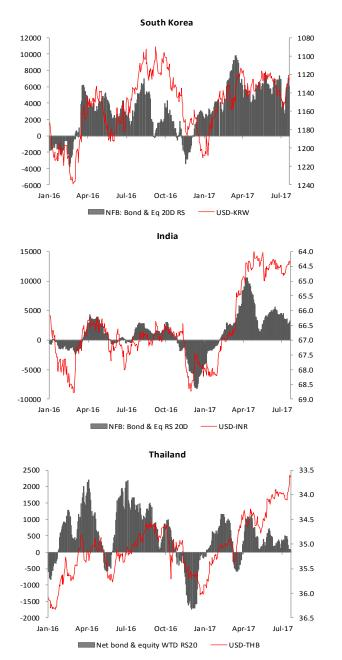


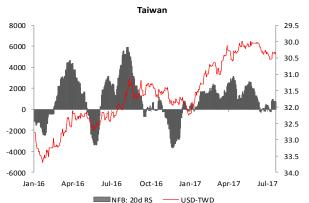


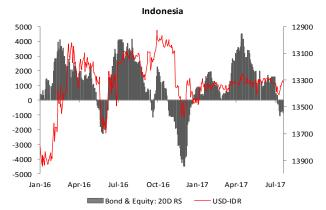
• USD-CAD USD-CAD may continue to shadow its short term implied valuations lower with USD vulnerability seen overriding in the near term. Expect the key psychological 1.2500 level to offer initial support at this juncture.

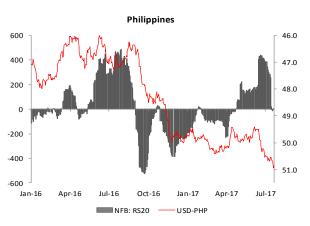
Source: OCBC Bank



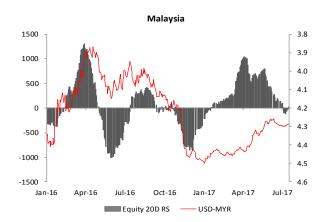






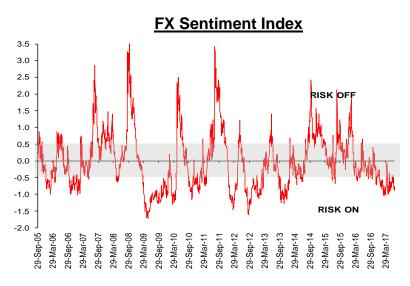






**ACI VS. Net Capital Flows** z-score 1.5 1m% -4 Stronger Asia FX 4wk MA -3 1.0 0.5 -2 0.0 -1 0 -0.5 1 -1.0 2 -1.5 Weaker Asia FX -2.0 3 -2.5 4 Jan-16 Feb-16 Sep-16 Dec-16 Mar-16 Apr-16 May-16 Jun-16 Jul-16 Aug-16 Oct-16 Nov-16 Jan-17 Feb-17 Apr-17 Ma y-17 Jun-17 Jul-17 Mar-17

ACI (RHS)



Total Net Flows (20D RS)

Source: OCBC Bank



				1		orreia	ation	Matr	<u>'IX</u>			
Security	DXY	USGG10	CNY	SPX	MSELCA	CRY	JPY	CL1	VIX	ITRXEX	CNH	EUR
DXY	1	0.081	0.913	-0.714	-0.799	-0.826	0.564	-0.624	0.477	0.277	0.931	-0.988
SGD	0.947	0.17	0.93	-0.848	-0.89	-0.833	0.634	-0.674	0.648	0.429	0.936	-0.9
CNH	0.931	-0.063	0.979	-0.704	-0.772	-0.892	0.432	-0.798	0.466	0.234	1	-0.892
CNY	0.913	-0.05	1	-0.721	-0.781	-0.864	0.417	-0.802	0.48	0.312	0.979	-0.861
MYR	0.909	0.715	0.929	-0.835	-0.868	-0.655	0.833	-0.431	0.743	0.74	0.916	-0.845
CAD	0.901	-0.114	0.878	-0.806	-0.803	-0.854	0.353	-0.671	0.597	0.164	0.915	-0.864
CHF	0.87	0.324	0.704	-0.449	-0.556	-0.558	0.716	-0.409	0.22	0.39	0.721	-0.884
THB	0.849	0.438	0.773	-0.856	-0.877	-0.646	0.814	-0.472	0.689	0.696	0.761	-0.8
CCN12M	0.832	0.139	0.859	-0.851	-0.89	-0.788	0.508	-0.608	0.658	0.394	0.837	-0.778
IDR	0.794	0.892	0.92	-0.904	-0.886	-0.833	0.911	-0.727	0.807	0.954	0.924	-0.678
INR	0.762	0.472	0.765	-0.795	-0.816	-0.43	0.581	-0.273	0.81	0.576	0.757	-0.691
KRW	0.739	0.593	0.699	-0.876	-0.913	-0.513	0.834	-0.45	0.812	0.808	0.689	-0.671
JPY	0.564	0.82	0.417	-0.58	-0.627	-0.185	1	-0.202	0.562	0.882	0.432	-0.51
USGG10	0.081	1	-0.05	-0.295	-0.308	0.309	0.82	0.232	0.443	0.858	-0.063	-0.042
TWD	0.048	0.731	0.212	-0.369	-0.442	0.043	0.709	-0.179	0.499	0.796	0.132	0.06
PHP	-0.689	0.021	-0.702	0.676	0.641	0.821	-0.261	0.605	-0.398	-0.278	-0.686	0.684
GBP	-0.708	0.204	-0.824	0.44	0.511	0.745	-0.315	0.755	-0.212	-0.086	-0.844	0.649
NZD	-0.825	-0.405	-0.691	0.782	0.756	0.614	-0.808	0.476	-0.636	-0.615	-0.719	0.782
AUD	-0.901	-0.272	-0.908	0.905	0.936	0.824	-0.667	0.71	-0.715	-0.558	-0.894	0.85
EUR	-0.988	-0.042	-0.861	0.633	0.734	0.8	-0.51	0.575	-0.387	-0.191	-0.892	1

4 K.A. /

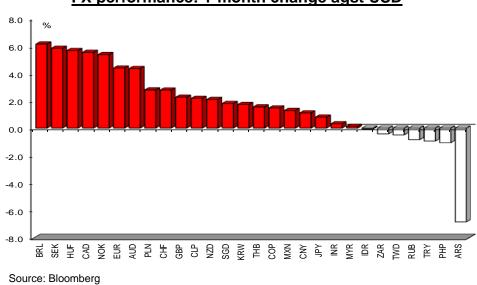
alatian Matrix

Source: Bloomberg

## Immediate technical support and resistance levels

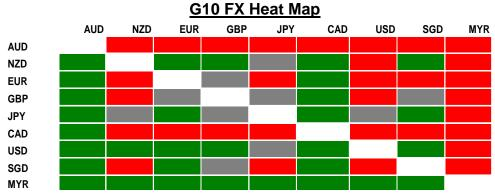
	S2	S1	Current	R1	R2
EUR-USD	1.1600	1.1654	1.1670	1.1684	1.1700
GBP-USD	1.2884	1.3000	1.3008	1.3099	1.3100
AUD-USD	0.7591	0.7900	0.7913	0.7989	0.7992
NZD-USD	0.7400	0.7428	0.7440	0.7464	0.7500
USD-CAD	1.2500	1.2522	1.2549	1.2600	1.3174
USD-JPY	108.83	110.00	110.95	110.97	111.00
USD-SGD	1.3600	1.3614	1.3630	1.3700	1.3809
EUR-SGD	1.5891	1.5900	1.5906	1.5929	1.6000
JPY-SGD	1.2096	1.2200	1.2285	1.2300	1.2328
GBP-SGD	1.7669	1.7700	1.7731	1.7790	1.7800
AUD-SGD	1.0584	1.0700	1.0786	1.0800	1.0881
Gold	1234.47	1249.74	1254.70	1262.99	1279.10
Silver	15.34	16.40	16.41	16.50	16.64
Crude	43.66	45.60	45.67	45.70	46.85

Source: OCBC Bank

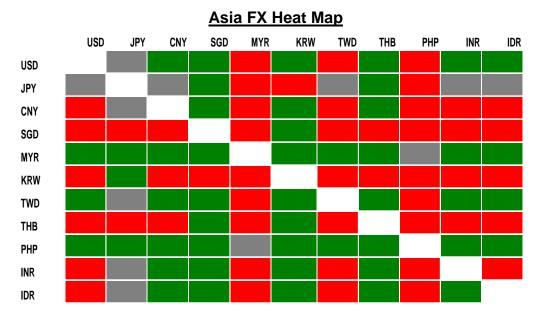


## FX performance: 1-month change agst USD





Source: OCBC Bank



Source: OCBC Bank



					<u>FX Tr</u>	ade l	<u>deas</u>			
	Inception		B/S	Currency	Spot	Target S	top/Trailing Stop	Rationale		
	TACTICAL									
1	23-May-17		S	USD-CAD	1.3494	1.2400	1.2720	USD skepticism, sanguine risk appetite, supported crude		
2	04-Jul-17		В	EUR-USD	1.1346	1.1755	1.1445	Draghi's change of stance in lat June may further fuel the EUR		
3	13-Jul-17		В	•			Vulnerable USD, improving risk appetite, supportive China data			
4	18-Jul-17		S	USD-SGD	1.3671	1.3535	1.3740	Vulnerable USD, implicit inflow for SGD		
	STRUCTUR	AL.								
5	09-May-17		В	GBP-USD	1.2927	1.3500	1.2535	USD skepticism, UK snap elections, positoning overhang, hawkish		
6	05-Jun-17			2M USD-SGD Spot ref: 1.37 Exp: 03/08/17	796; Strikes 1.		Increasingly endemic USD weakness, +ve risk appetite			
7	12-Jul-17			Bullish 2M 1) Spot ref: 1.14 Exp: 12/09/17	155; Strikes: 1	.1492, 1.17	ECB transitioning to neutral, Fed wavering			
8	12-Jul-17	2-Jul-17 Bearish 2M 1X1.5 USD-CAD Put Spread Spot ref: 1.2664; Strikes: 1.2653, 1.2415; Exp: 15/09/17; Cost: 0.50%						Hawkish BOC being increasingly priced in		
9	20-Jul-17			Bullish 2M 1) Spot ref: 0.79 Exp: 21/09/17	915; Strikes: 0	.7909, 0.81		More positive than expected RBA minutes, supportive data, weak USD		
	RECENTLY	CLOSED TRAD	E IDEAS	5						
	Inception	Close	B/S	Currency	Spot		Close	Rationale	P/L (%)	
1	12-Jun-17	28-Jun-17	S	GBP-USD	1.2760		1.2915	UK politicy cuncertainty/limbo	-1.13	
2	16-May-17	29-Jun-17	S	AUD-USD	0.7407		0.7670	Global reflation plays to continue to wobble?	-3.46	
3	08-Jun-17	04-Jul-17	в	AUD-USD	0.7550		0.7620	Supportive Aussie GDP and China trade numbers, steady risk appetite	+0.93	
4	17-Jul-17	20-Jul-17	в	GBP-USD	1.3077		1.2935	BOE rhetoric and vulnerable USD	-1.11	
5	28-Jun-17		в	USD-JPY	112.31	114.80	111.05	Yield differential argument supportive of the USD-JPY	-1.04	
	* realized *	*of notional						Jan-Jun 2017 Return 2016 Return	-13.0 +6.9	

# FX Trade Ideas

Source: OCBC Bank



This publication is solely for information purposes only and may not be published, circulated, reproduced or distributed in whole or in part to any other person without our prior written consent. This publication should not be construed as an offer or solicitation for the subscription, purchase or sale of the securities/instruments mentioned herein. Any forecast on the economy, stock market, bond market and economic trends of the markets provided is not necessarily indicative of the future or likely performance of the securities/instruments. Whilst the information contained herein has been compiled from sources believed to be reliable and we have taken all reasonable care to ensure that the information contained in this publication is not untrue or misleading at the time of publication, we cannot guarantee and we make no representation as to its accuracy or completeness, and you should not act on it without first independently verifying its contents. The securities/instruments mentioned in this publication may not be suitable for investment by all investors. Any opinion or estimate contained in this report is subject to change without notice. We have not given any consideration to and we have not made any investigation of the investment objectives, financial situation or particular needs of the recipient or any class of persons, and accordingly, no warranty whatsoever is given and no liability whatsoever is accepted for any loss arising whether directly or indirectly as a result of the recipient or any class of persons acting on such information or opinion or estimate. This publication may cover a wide range of topics and is not intended to be a comprehensive study or to provide any recommendation or advice on personal investing or financial planning. Accordingly, they should not be relied on or treated as a substitute for specific advice concerning individual situations. Please seek advice from a financial adviser regarding the suitability of any investment product taking into account your specific investment objectives, financial situation or particular needs before you make a commitment to purchase the investment product. OCBC and/or its related and affiliated corporations may at any time make markets in the securities/instruments mentioned in this publication and together with their respective directors and officers, may have or take positions in the securities/instruments mentioned in this publication and may be engaged in purchasing or selling the same for themselves or their clients, and may also perform or seek to perform broking and other investment or securities-related services for the corporations whose securities are mentioned in this publication as well as other parties generally.

Co.Reg.no.:193200032W